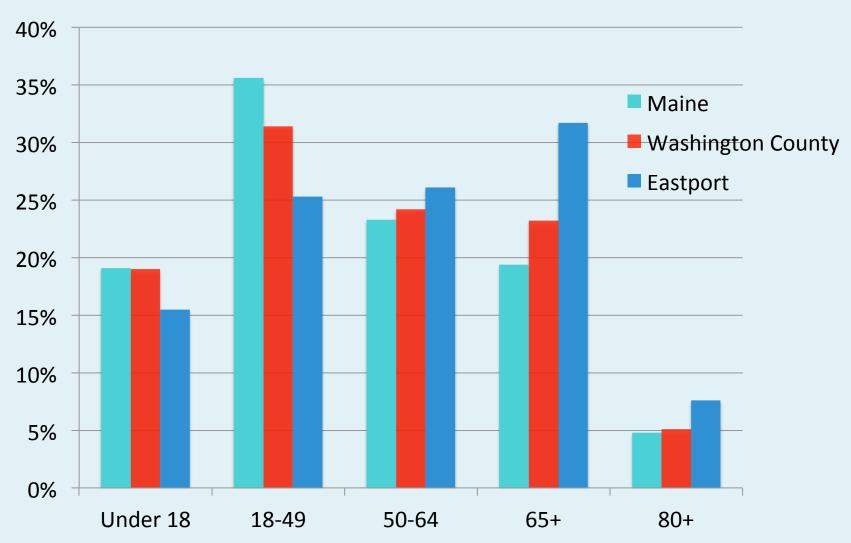
## Data Across Sectors for Health (DASH): Eastport, Maine





## Age Distribution



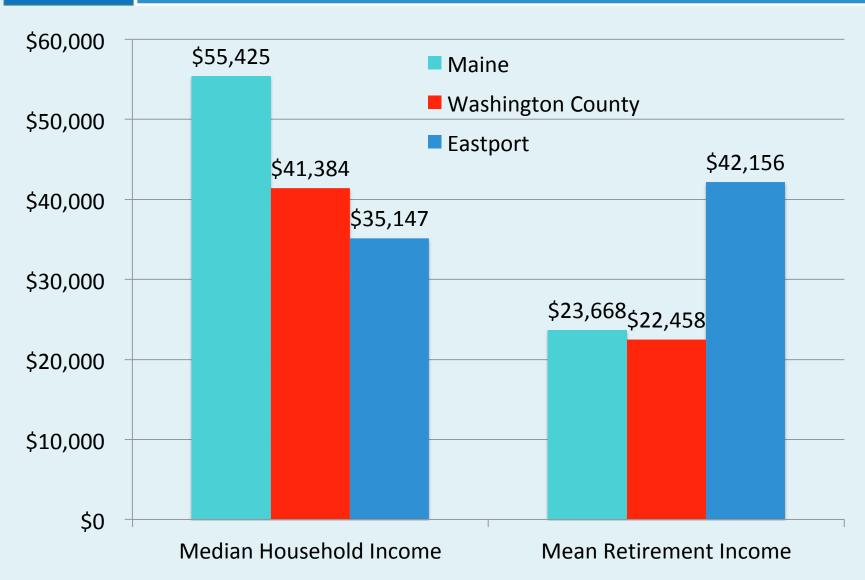


## Median Age

| Maine             | 44.1 |
|-------------------|------|
| Washington County | 48   |
| Eastport          | 54.1 |

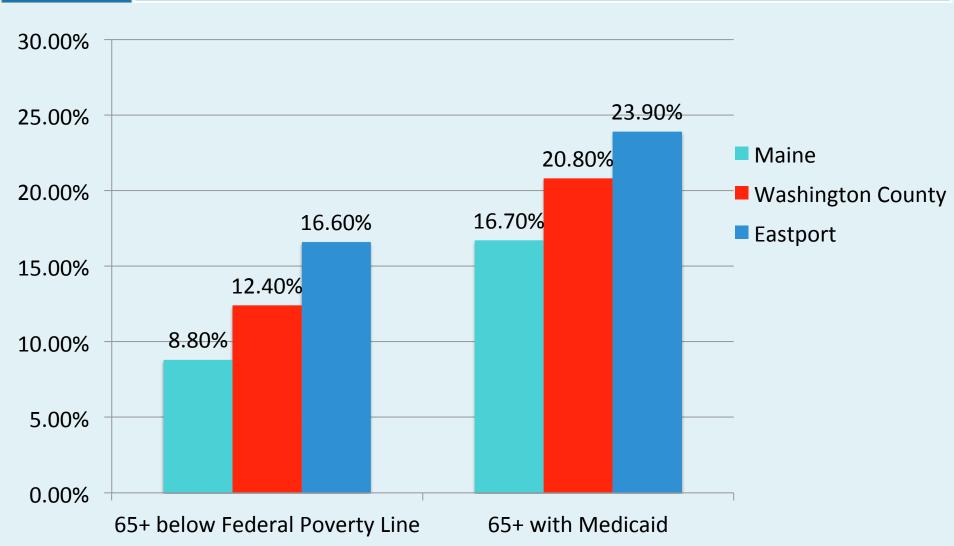
M A I N E
COUNCIL
ON AGING

#### Income and Economic Security





#### Income and Economic Security





## Elder Economic Security Index

www.elderindex.org



#### Elder Economic Security Index






#### **Living Arrangements**



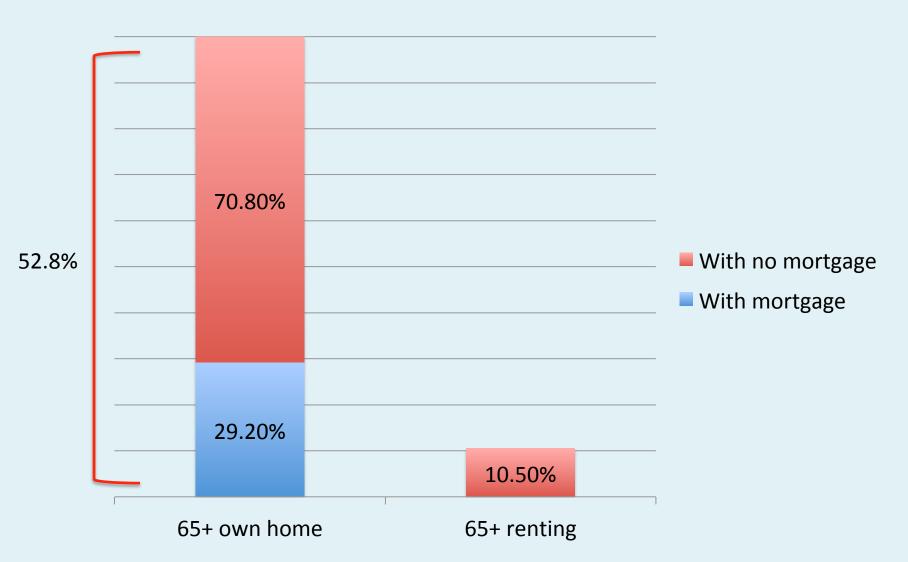
39% of Eastport residents 65+ live alone



20% of Eastport residents 65+ live with their spouse

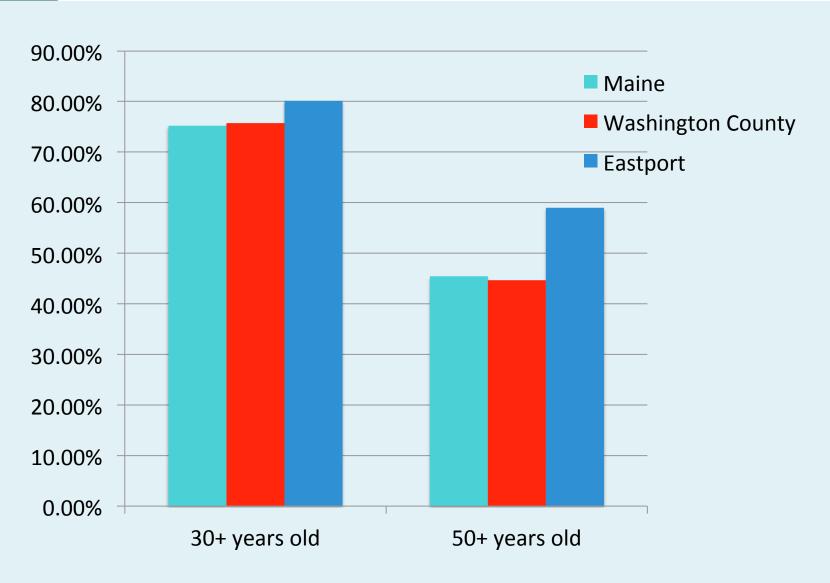


## Housing





## Age of Housing for 65+ households





#### **Food Security**



7.8% of people 60 and over, or more than 28,000 people in Maine, report being food insecure.

Sub-state level data not available due to research methodology limitations. Percentage from Feeding America: The State of Senior Hunger in America 2018 (2020 Release), number extrapolated



#### **Food Security**

#### As America ages, hunger pains grow

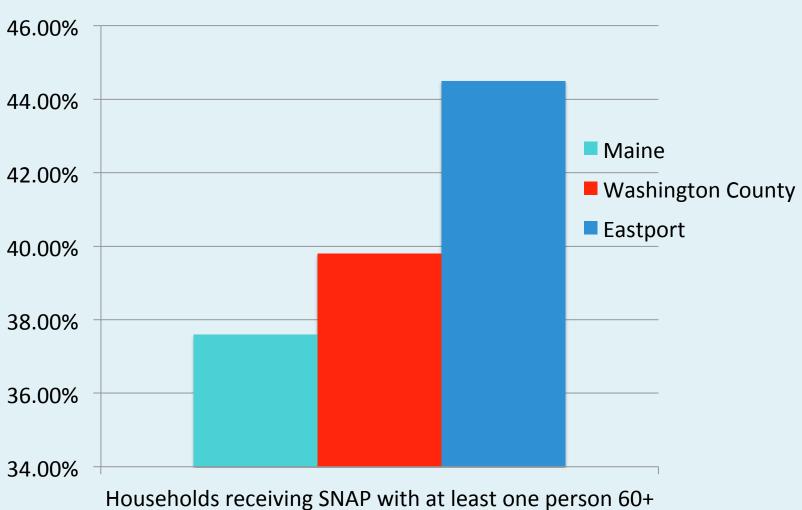
The rate of hunger among seniors aged 60 and older has increased by 38% since 2001, a lingering effect of the 2008-09 recession. At the current rate, the number of food-insecure seniors may grow to more than 8 million by 2050. And hunger pains can be increasingly painful as we age:

- 63% of senior households served by the Feeding America network are forced to choose between food and medical care.
- Households served by the Feeding America network that includes an adult of the age 50 or older are at an increased risk of having someone with a chronic health condition, including diabetes (41%) and high blood pressure (70%) — conditions that can be mitigated by healthy food options.
- Only 48% of eligible seniors are enrolled and receiving SNAP benefits (formerly Food Stamps) making assistance programs for SNAP enrollment that much more important for seniors.



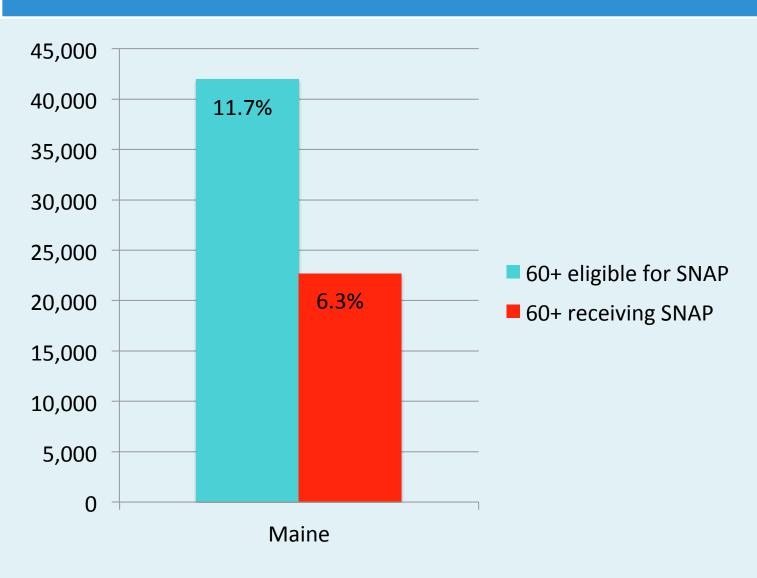


### **SNAP Participation**





## The SNAP Gap





## Other Food Assistance Programs

- Commodity Supplemental Food Program (CSFP)
- Meals on Wheels
- Congregate dining
- Charitable food pantry network



#### Health

About 35% of people 65 and older in Eastport are living with at least one disability:

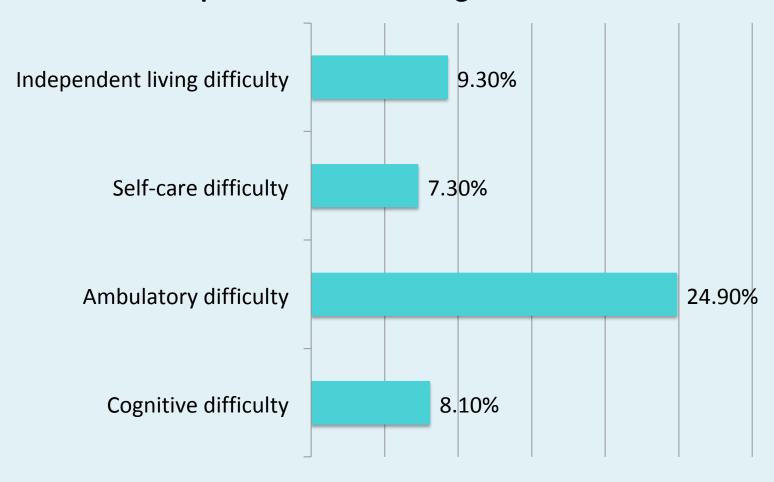
- Hearing
- Vision
- Cognitive
- Ambulatory
- Self-care
- Independent living

Almost 17% of people 65 and over have 2 or more disabilities.



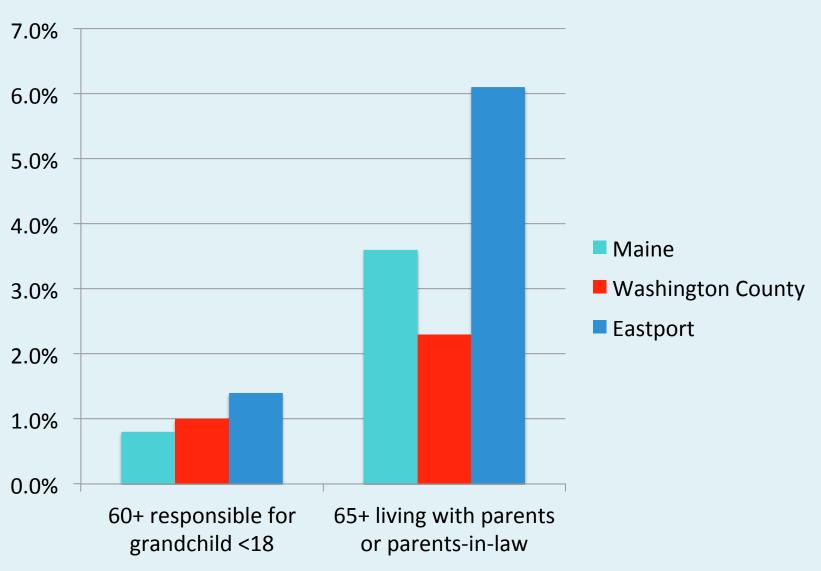
#### Health

## Percentage of Eastport Residents, 65+ who experience the following disabilities





## Unique about Eastport





# Effie Rorke, MPH, MPA Consultant, Maine Council on Aging thislandconsulting@gmail.com